## Migdal Group Open Finance

#### Get a loan in just 2 minutes







## Go to migdal.co.il and login to the customer portal.

\*Must be a Migdal customer to apply



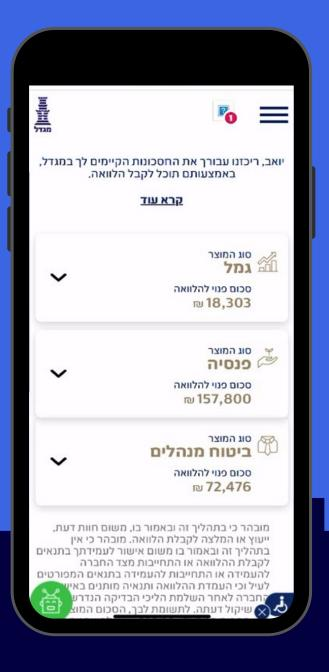




### Let's get started!

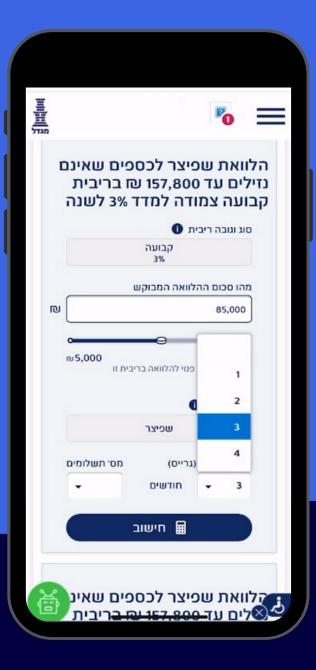


# Here are your Migdal savings accounts that you can borrow against.



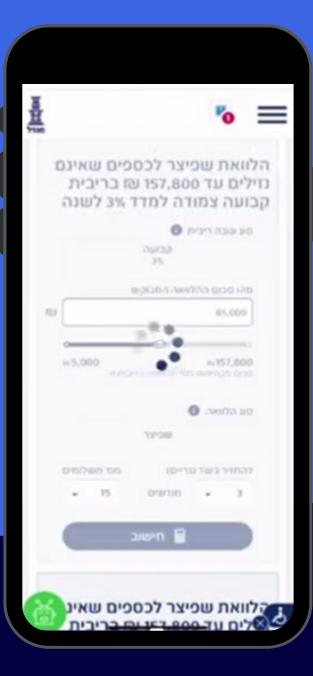


### Choose the loan type, amount, and repayment terms.



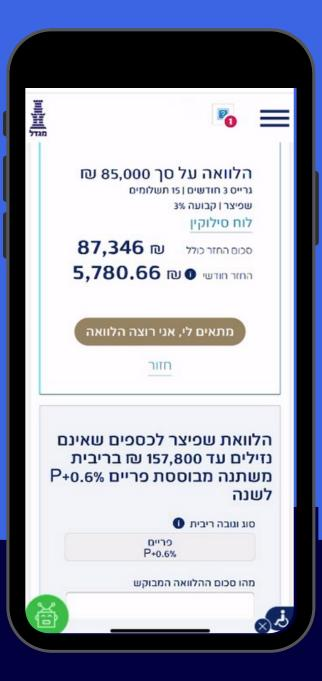


#### Press "calculate" to get a personalized loan offer.





### Review the loan: amount, repayment total with interest, and monthly payment.



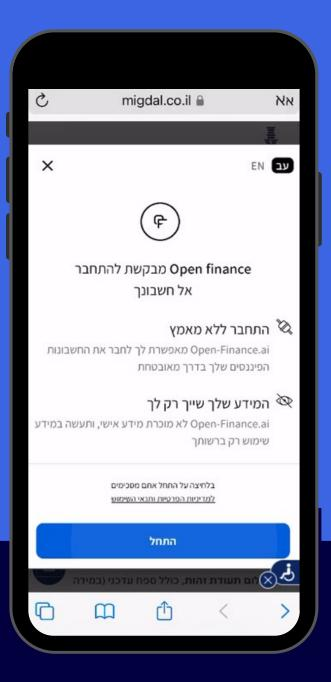


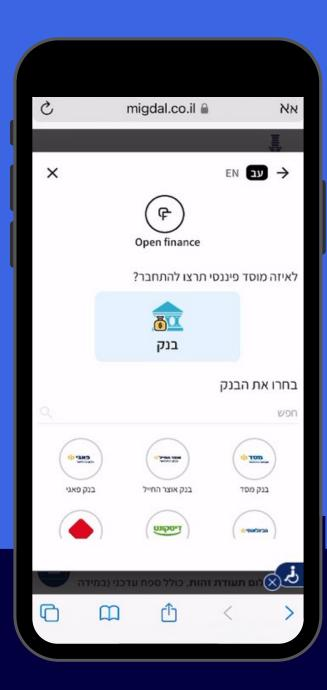
## You'll be redirected to Open-Finance.ai.





# Open-Finance.ai is asking to connect to your bank accounts.



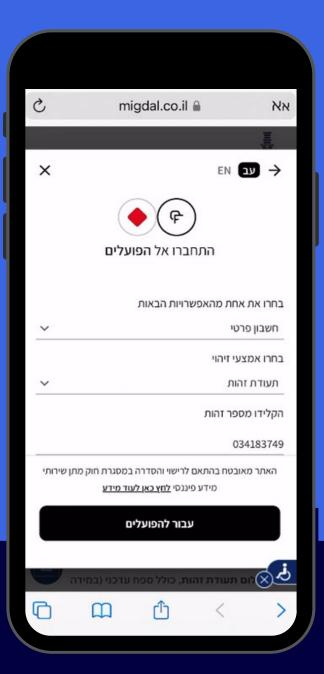




## Select the bank you'd like to connect.



## Enter your ID or passport number.





#### Connected! Select the account you want the loan to be deposited into.





### And that's it! That's how Migdal's open finance innovation allows you to get a loan in 2 minutes.

EN עב

×

#### The process has ended successfully!

Your credentials were verified and used to retrieve the account data shown.



CLOSE